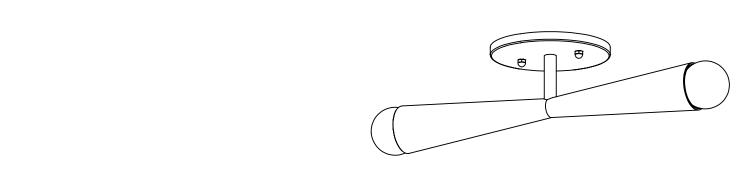
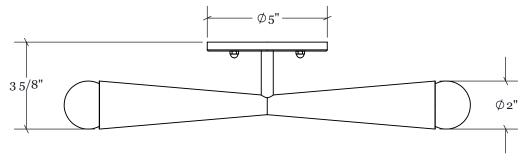
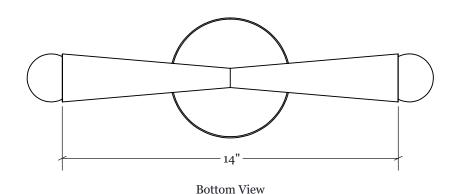
CRENSHAW



Perspective View N.T.S.



Elevation View Scale 1:4



Scale 1:4

Concept sketch. Exact details subject to change for construction.

Fixture: Axis Flush Mount

Width: 14" Height: 3 5/8" Crown/Extension: N/A Finish: Please Specify

Lens: N/A
Lamping: Candelabra Base (2)
Suspension: Stem
NRTL: Dry Location

Notes:

All Crenshaw fixtures NRTL listed unless otherwise noted. All fixtures lab tested and certified to comply with ballast, driver, and component manufacturer warranty requirements